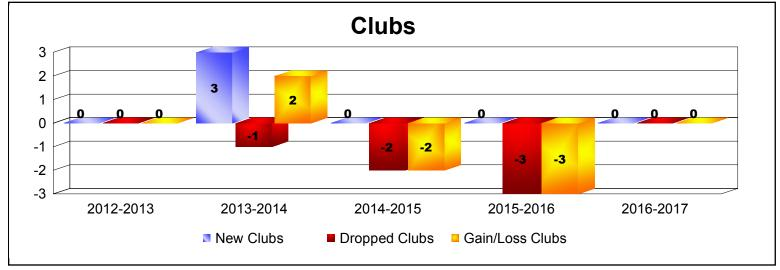
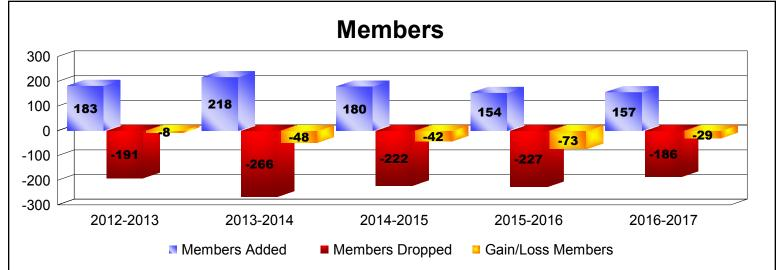
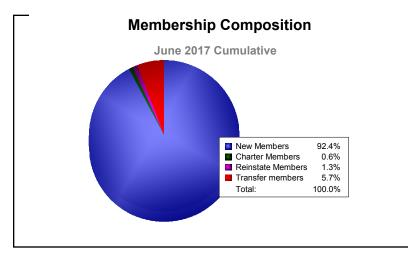
District 18 L

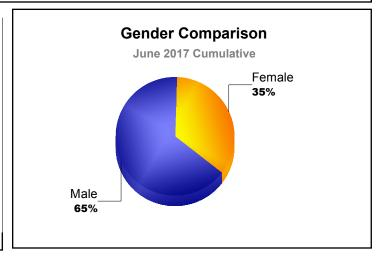
As of June 2017 Cumulative

Year	New Clubs	Dropped Clubs	Gain/ Loss Clubs	New Members	Charter Members	Reinstate Members	Transfer Members	Total Member Added	Total Members Dropped	Gain/ Loss Members
2012-2013	0	0	0	165	0	3	15	183	-191	-8
2013-2014	3	-1	2	134	67	7	10	218	-266	-48
2014-2015	0	-2	-2	156	3	5	16	180	-222	-42
2015-2016	0	-3	-3	119	3	4	28	154	-227	-73
2016-2017	0	0	0	145	1	2	9	157	-186	-29
Average	1	-1	-1	144	15	4	16	178	-218	-40









MBR0065 Page 1 of 1 7/21/2017 12:51:31PM